Bulletin No. E810804800A Date issued: April 1, 2010

## Polymer-Alloy Type Permanent Antistatic Agent for Polyolefin

# PELESTAT 300

## **Preface**

PELESTAT 300 is a polymer-alloy type permanent antistatic agent for polyolefin resins (e.g., polyethylene, polypropylene) which was developed by using an original Sanyo Chemical compatibilization technique.

This product imparts a long-lasting antistatic property to polyolefin resins while causing practically no lowering of their physical properties and moldability. This product dry-blended with polyolefin can be directly molded into the final product, using appropriate molders such as an injection molding machine, an extrusion molding machine and a calender, without a kneading process because this product exhibits excellent dispersibility in polyolefin.

## **Typical Properties**

Property	Value	Remark	
Appearance	Pale yellow pellet	-	
Melting point	Approx. 135 °C (275 °F)	DSC, ASTM D 3418	
Surface resistivity	Approx. $1 \times 10^8 \Omega$	ASTM D 257	
Thermal degradation temperature	Approx. 240 °C (464 °F)	*	

<sup>\*</sup> The lowest temperature at which PELESTAT 300 begins to thermally decompose. (Measured using a thermal gravimeter in air)

## **Features**

## PELESTAT 300 has the following features:

- This product imparts excellent antistatic and antifouling properties to polyolefin when the amount added is between 5 and 15 wt %.
- This product exhibits a permanent antistatic property immediately after molding. The antistatic property in the resulting plastic minimally changes even after washing with water because it is a high-molecular-weight antistatic agent. In addition, it works even in low humidity due to its low dependency on humidity.
- This product dry-blended with polyolefin can be directly molded into the final product without a kneading process. Moreover, this product minimally affects the mechanical properties and moldability of the polyolefin.

## Application Methods

#### 1. General Procedure

As shown in Figure 1, polyolefin and PELESTAT 300 are dry-blended using a blender. This blend is then molded into the final product using an appropriate molder (e.g., injection molding machine). Fillers and dispersants can be added during the dry-blending process if necessary.

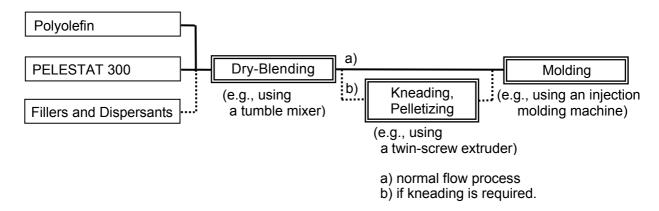


Figure 1. General Procedure for Application of PELESTAT 300

## 2. Amount to be Used

The standard amount of PELESTAT 300 is between 5 and 15 wt %.

Determine the optimal amount by referring to the results of its performance tests.

## 3. Kneading Conditions

Use a high share rate kneader (e.g., a twin-screw extruder) if the kneading process is required. The standard kneading temperature is between 180 and 230 °C (356 – 446 °F). Determine the kneading temperature according to the resin applied.

## 4. Drying of PELESTAT 300

- · This product can be immediately used after the factory sealed package is opened because this product is packed under moisture-proof conditions.
- $\cdot$  Drying is necessary when the factory sealed package is kept unsealed for several hours because this product has some hygroscopic properties.

The following are examples of the conditions for drying.

## Drying under reduced pressure

Vacuum : Below 1300 Pa (0.2 psi) Temperature: 70 – 80 °C (158 – 176 °F)

Duration : 2-4 hours

#### Hot-air drying

Temperature: 85 - 95 °C (185 - 203 °F)

Duration: 4 – 6 hours

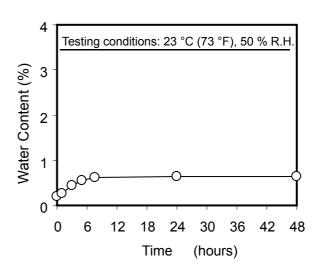


Figure 2. Hygroscopic Properties of PELESTAT 300

## **Precaution Against Mishandling**

- · In the case of using resins at molding temperatures below 160 °C (320 °F), PELESTAT 300 may not fuse, possibly resulting in poor effectiveness. Furthermore, in case of using resins at molding temperatures above 240 °C (464 °F), this product may thermally decompose, possibly resulting in poor effectiveness. The recommended molding temperature is between 160 and 230 °C (320 446 °F).
- Depending on the kind of resin, this product may have an influence on the resin's physical properties including mechanical properties. Test their influence on each other's physical properties beforehand to ensure that there are no problems.

## **Performance Tests**

The examples on pages 4 to 7 are the results of performance tests using polyolefin mixed with PELESTAT 300.

This product imparts a permanent antistatic property to polyolefin that cannot be attained by any other conventional blend-type, low-molecular-weight antistatic agents.

Furthermore, this product minimally affects the physical properties of polyolefin because this product is highly compatible with it.

## 1. Application to PP

## A. Relationship Between Amount of PELESTAT 300 and Resulting Surface Resistivity

PP containing PELESTAT 300 is highly antistatic when the concentration of this product is between 5 and 15 wt %. Refer to Figure 3 and determine the optimal amount according to the desired surface resistivity.

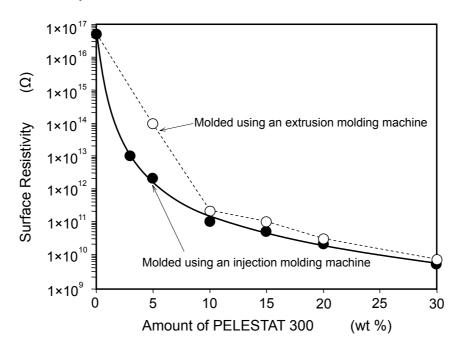


Figure 3. Relationship Between Amount of PELESTAT 300 and Surface Resistivity

## Materials and Methods:

#### Materials:

## Injection molding machine

A predetermined amount of PELESTAT 300 was dry-blended with PP and the mixture was molded using an injection molding machine [nozzle temperature: approx. 220 °C (428 °F), mold temperature: approx. 50 °C (122 °F)] into samples 2 mm (approx. 0.08 inches) in thickness.

## Extrusion molding machine

A predetermined amount of PELESTAT 300 was dry-blended with PP and the mixture was molded using an extrusion molding machine [die temperature: approx. 220 °C (428 °F)] into sample 100 µm (approx. 3.9 mils) in thickness.

#### Method:

Each sample was kept at 23 °C (73 °F), 50 % R.H. for 24 hours. Then, the surface resistivity of each was measured using a megohmmeter according to ASTM D 257.

## B. Effect on Surface Resistivity When Washed with Water (Evaluation of Durability of Antistatic Effect)

The surface resistivity of the PP blended with PELESTAT 300 minimally changes, remaining antistatic even when washed with water. This product imparts a permanent antistatic property that cannot be attained by any other conventional blend-type, low-molecular-weight antistatic agent, which loses its antistatic property after being washed with water approximately three times.

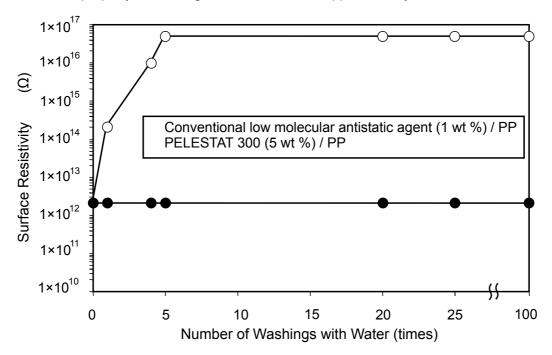


Figure 4. Effect on Surface Resistivity When Washed with Water

## Materials and Methods:

## Materials:

## PELESTAT 300 (5 wt %) / PP

PELESTAT 300 (5 wt %) was dry-blended with the PP and the mixture was molded using an injection molding machine [nozzle temperature: approx. 220 °C (428 °F); mold temperature: approx. 50 °C (122 °F)] into samples 2 mm (approx. 0.08 inches) in thickness.

## Conventional low-molecular-weight anionic antistatic agent (1 wt %) / PP

A conventional blend-type, low-molecular-weight antistatic agent, a Sanyo Chemical product, was applied. After it was kneaded using a twin screw extruder at approx. 220 °C (428 °F), the kneaded material was molded into samples by using the method described above.

## Method:

Each sample was submerged in water and their surfaces were rubbed with a cotton cloth. The samples were dried under reduced pressure [133 Pa (0.02 psi)] at 70 °C (158 °F) for 2 hours and were kept at 23 °C (73 °F), 50 % R.H. for 24 hours. The surface resistivity was measured using a megohmmeter according to ASTM D 257. This process was repeated according to the number of washings with water as described in Figure 4.

## C. Effect of Humidity on Surface Resistivity

The surface resistivity of the PP blended with PELESTAT 300 minimally changes even in low humidity due to this product's low dependency on humidity. Conversely, an PP blended with any other conventional low-molecular-weight antistatic agent loses its antistatic property in low humidity.

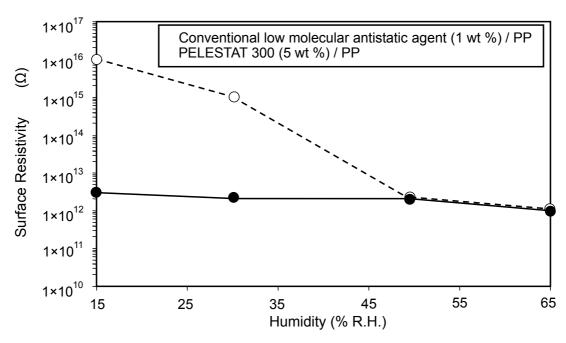


Figure 5. Effect of Humidity on Surface Resistivity

Materials and Methods:

Materials:

See Figure 4.

Method:

Each sample was kept at 23 °C (73 °F) at a predetermined humidity for 24 hours. Then, the surface resistivity of each was measured using a megohmmeter according to ASTM D 257.

## D. Effect on Resin Physical Properties

As shown in Table 1, PELESTAT 300 minimally affects the PP physical properties.

PELESTAT 300 Method Property PP (ASTM No.) (5 wt %) / PP > 10<sup>16</sup>  $2 \times 10^{12}$ Surface resistivity Ω D 257 Melt flow rate 12 10 g D 1238 (10 min, 230 °C, 21.18 N) Tensile strength D 638 MPa (psi) 29 (4,200) 28 (4,000) Fracture elongation D 638 300 280 Flexural modulus MPa (psi) D 790 1,200 (174,000) 1,200 (174,000) Izod impact strength J/m (ft · lbf/in) D 256 80 (1.5) 80 (1.5) (notched) Impact resistance J (ft · lbf) (JIS K 5400) 20 (15) 20 (15) Du Pont method Deflection temp. under load D 648 84 (183) 85 (185) °C (°F) (0.45 MPa)

Effect of PP Physical Properties Table 1.

Materials and Methods:

## Materials:

## Surface resistivity

PELESTAT 300 (5 wt %) was dry-blended with the PP and the mixture was molded under the same conditions as described in Figure 4 into samples 2 mm (approx. 0.08 inches) in thickness.

The above molded materials were cut into pellets and used as samples.

## Other mechanical properties

Samples were prepared under the same conditions described in Figure 4 except that the predetermined size described in ASTM was applied.

PP was also molded under the same conditions.

#### Methods:

See the ASTM No. or JIS No. described in Table 1.

## E. Dispersibility of PELESTAT 300

As shown in Figure 6, PELESTAT 300 is finely dispersed in the PP.

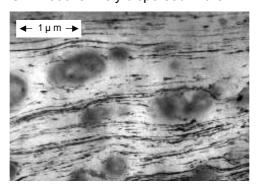


Figure 6. Transmission Electron Micrograph of Molding (TEM photo)
Composed of PELESTAT 300 (5 wt %) and PP

## [Explanation of Photograph]

Black stripes: PELESTAT 300

Black particles: Ethylene-propylene rubber component of PP

Figure 6 is a magnification (approx. 15,000 times) of a section of the PELESTAT 300 (5 wt %) / PP mixture described in Figure 4. This product (black stripes) is dispersed in PP (white portion) and works as a conductive network.

## 2. Application to Linear Low Density Polyethylene (LLDPE)

PELESTAT 300 imparts an excellent antistatic property to the LLDPE.

This product is highly dispersive in LLDPE and minimally affects its physical properties.

Table 2. Effect of EEDT 2.1 Hydrodi Troportios					
Property		Method (ASTM No.)	PELESTAT 300 (5 wt %) / LLDPE	LLDPE	
Surface resistivity	Ω	D 257	5 × 10 <sup>12</sup>	> 10 <sup>16</sup>	
Melt flow rate (10 min, 190 °C, 21.18 N )	g	D 1238	11	10	
Tensile strength	MPa (psi)	D 638	8 (1,200)	8 (1,200)	
Fracture elongation	%	D 638	230	240	

Table 2. Effect of LLDPE Physical Properties

Materials and Methods:

## Materials:

## Surface resistivity

PELESTAT 300 (5 wt %) was dry-blended with the LLDPE and the mixture was molded using an injection molding machine [nozzle temperature: approx. 200 °C (392 °F); mold temperature: approx. 50 °C (122 °F)] into samples 2 mm (approx. 0.08 inches) in thickness.

## Melt flow rate

The above molded materials were cut into pellets, and used as samples.

## Other mechanical properties

Samples were prepared under the same conditions described in Figure 4 except that the predetermined size described in ASTM was applied.

LLDPE was also molded under the same conditions.

#### Methods:

See ASTM No. described in Table 2.

(The testing method for surface resistivity is described in Figure 3.)

## **Patent Registered**

USP 6,552,131

## **Examples of Applications**

PELESTAT 300 has been used as a permanent antistatic agent in polyolefin in the following applications:

- Various containers and storage cases for electric and electronic parts, etc.
- · Household electrical goods, office equipment, etc.
- · Floor materials, base materials for tapes, etc.

## **Hazards Description**

PELESTAT 300 is a polyether-polyolefin block copolymer.

This product is insoluble in water.

This product has no flash point (by COC) below 230 °C (446 °F).

UN dangerous goods regulations are not applied to this product.

Vapor or fume from molten material causes eye and nose irritation.

This product has low acute oral toxicity and has no acute dermal irritation.

Acute oral toxicity (rat): LD<sub>50</sub>> 2,000 mg/kg (similar product)

Acute dermal irritation (rabbit): Non-irritant (similar product)

This product is for industrial use only.

## Important:

Before handling this product, refer to the Material Safety Data Sheet for recommended protective equipment, and detailed precautionary and hazards information.

This brochure has been prepared solely for information purposes. Sanyo Chemical Industries, Ltd. extends no warranties and makes no representations as to the accuracy or completeness of the information contained herein, and assumes no responsibility regarding the suitability of this information for any intended purposes or for any consequences of using this information. Any product information in this brochure is without obligation and commitment, and is subject to change at any time without prior notice. Consequently anyone acting on information contained in this brochure does so entirely at his/her own risk. In particular, final determination of suitability of any material described in this brochure, including patent liability for intended applications, is the sole responsibility of the user. Such materials may present unknown health hazards and should be used with caution. Although certain hazards may be described in this brochure, Sanyo Chemical Industries, Ltd. cannot guarantee that these are the only hazards that exist.

For detailed information, please contact Sales & Marketing Dept. of Resins Industry, Sanyo Chemical Industries. Ltd.

E-mail: sanyoproduct@sanyo-chemical.com Fax: +81 - 3 - 3245 - 1697 URL: http://www.sanyo-chemical.co.jp/ Tel: +81 - 3 - 5200 - 3473

Address: No.10 Chuo Bldg., 5 - 6, Honcho 1 - chome, Nihonbashi, Chuo - ku, Tokyo 103 - 0023, Japan

A010902